# **EBSRAY PUMPS**







...for LPG Applications






# Submersible Pumpset Model RX33







EBSRAY MODEL RX33 REGENERATIVE TURBINE SUBMERSIBLE PUMPSETS are specifically designed and precision built for efficient, high pressure pumping of LPG, Autogas, Propane and Butane from underground or aboveground storage tanks.

#### Features

- ▼ Single Stage Regenerative Turbine pumping element
- Quiet, smooth, pulse-free operation
- Pumpset can be installed in existing 125mm (5") pump chambers
- Submersible concept guarantees rapid priming and pressure generation
- 🔻 🕻 marked, ATEX compliant
- Certified Explosion-proof design Submersible Electric Motor
- ▼ EU Certification LCIE 03 ATEX 6390 (© II 2 G EEx d IIA T4 for Class 1 Zone 1)
- ▼ IECEx Certification IECEx LCI 05.0003
- Materials of construction selected to withstand abnormal sulphur content in LPG
- ▼ Internal BCL™ 'Bearing Cooling and Lubrication' System for ultimate pumpset reliability
- EBSRAY 'Three-Tier' Protection System for Pump, Motor and pumping system
- ▼ High Differential Pressure capability
- Robust design, Heavy Duty construction
- Pumpset is designed to enable complete servicing

#### **Typical Services**

Underground or Aboveground Submersible LPG installations for:

- Autogas Driveway Dispensing for single or 2-hose sites
- Forklift Refueling
- Aerosol Industries
- Agricultural Industries
- Marine Dispensing
- Cylinder Filling
- Direct Burner / Vaporiser feed

#### Allied Ancillary Equipment

Manufactured and/or supplied by EBSRAY for the RX33 Pumpsets:

- Bypass Valves
- ▼ PPV™ Valves
- Differential Pressure Switches
- Pump Controllers, Drives and System Protection Equipment

#### **Assured Quality and Performance**

EBSRAY's ISO 9001:2000 Quality Management System assures compliance with the high safety and quality standards demanded by the LPG Industry.

All EBSRAY RX33 pumpsets are manufactured and individually test-run under strict guidelines. Mandatory quality checks and electrical compliance tests during production guarantee pump and motor integrity and pumping performance — all in accordance with the specifications.

All EBSRAY LPG Pumps and Bypass Valves are designed and manufactured in Australia and comply with the requirements of International Standards, Codes and Directives including ATEX 94/9/EC, Australian Standard AS/NZS 1596 and other recognized Ex Certifications schemes.

# **Pumpset Features**

#### **Discharge Head / Connector Housing**• Material - Ductile Iron to ASTM A395 Robust design for ultimate strength and leak-proof integrity **Electrical Connection** Double O-Ring sealed against LPG leakage Proven heavy duty, high quality lead connector NPT threaded LPG discharge riser connection Dual NPT electrical connections enables either coaxial or parallel conduit entry Double insulated, colour coded, Ability to leave 'in-situ' for pumpset replacement and maintaining hydrocarbon-resistant, UL Listed, correct inlet port orientation stranded cables Leak tested to ensure ultimate safety and integrity Motor and Pump Certification and Serial No tag location BCL™ System EBSRAY'S proven 'Bearing Cooling and Lubrication' System Ensures LPG remains in liquid state inside motor Cools and lubricates all bearings with liquid LPG Returns internally cooled 'liquid-state' LPG to pump inlet Explosion-Proof breathers 'filter' cooling liquid Enhances pumpset operation Extends pumpset service life (Refer to graph for BCL™ System operating principle) Motor Certified Explosion-Proof design C € marked, ATEX compliant EU Certification - LCIE 03 ATEX 6390 ( Il 2 G EEx d IIA T4 for Class 1 Zone 1) IECEx Certification - IECEx LCI 05.0003 2.2kW, 2-pole, 3-phase, 50Hz, 380 to 415 volt HBT Bi-metallic Temperature Switch Detects high internal temperatures in Temperature Rating T4 Bi-metallic Temperature Switch (HBT) embedded in Motor motor and adjacent motor bearing Part of *'Three-Tier'* protection system Encapsulated, sealed stator windings Pumpset is designed to enable complete servicing Explosion-Proof high pressure design Hermetically sealed Materials of construction selected to withstand Automatic reset (at Pumpset) abnormal sulphur content in LPG Normally closed setting Integral to BCL™ System operation (Refer to graph for BCL™ System operating principle) Thrust Bearing Kingsbury/Michelle type For Axial Thrust and location Regenerative Turbine - Single Stage of Rotor, Shaft and Impeller Pumpset can be installed in existing Extra Heavy Duty design 125mm (5") pump chambers (manifolds) Proven Performance High differential pressure capability Quiet, smooth, pulse-free operation Computer optimized hydraulics for maximum performance and efficiency Shaft Unique anti-cavitation shrouded inlet Single piece, rugged design (suction) port. Low NPSH design Operates efficiently and quietly to LPG liquid Hardened bearing journals Extra large diameter levels as low as pump inlet port, ensuring maximum LPG withdrawal from tank Precision ground **Pump and Motor Bearings** Alloy steel

Long service life

Engineered carbon composite material

Robust – extra large diameter

Hardened shaft journals

specifically for LPG duty
Forced 'liquid-state' LPG Cooling and Lubrication

Spiral grooved bearings to induce extra flow

Vertically slotted inlet port design

Robust Ductile Iron casing to ASTM A395

facilitates bottom LPG entry Gunmetal Impeller – axially located

# Allied Ancillary Equipment

### Pump with 'Three-Tier' Protection System

The EBSRAY 'Three-Tier' Protection System forms an integral and fundamental part of the complete pumping system; ensuring proper pumpset performance and protection against operation outside the specified duty points of Temperature, Differential Pressure and Motor Current parameters.

Also includes protection against dry-running/empty tank, closed or blocked discharge, high LPG temperature in tank, rapid cycling etc.

The basic functions of the system are:

- 1. **'HBT'** Operation of the pumpset will be halted if the internal motor temperature exceeds a preset maximum level.
- 2. 'DPS' Operation of the pumpset will be halted if differential pressure falls below a preset minimum level during operation; or is not developed within a preset time after startup.
- 3. **'MOL'** Operation of the pumpset will be halted if motor current exceeds a preset maximum level.

Note: If one of the above 'faults' occurs, Pumpset operation should only be restarted after assessment and rectification of the 'fault'.

#### **Features**

- ▼ PLC controlled, LCD screen
- Visible fault recognition
- Run and fault logs recall
- Protected fault isolation and retention
- ▼ Isolation key switch for OFF/RUN/TEST modes
- Adjustable DPS override timer

- Hour run meter
- Tamperproof enclosure
- Pre-wired and pre-tested
- ▼ IP55 Enclosure for non-hazardous area installation

Note: Optional Models available for total LPG pumping 'System' control. Refer EBSRAY



# Bypass Valve - EBSRAY Model RV18-NRV

#### Function/Operation

The Bypass Valve plays a pivotal role in the overall LPG pumping/dispensing system; it controls the following functions:

- Adjustable for setting system differential pressure for optimum dispensing flow rates
- ▼ Maintains the RX33 BCL™ system internal pressure requirements
- Forms part of the overall 'Three-Tier' protection system function
- Protects Pumpset against excessive differential pressure
- Soft-seated 'NRV' (Non-Return Valve) function prevents LPG drain-back when pumpset is idle
- ATEX compliant

# Differential Pressure Switch (DPS)

#### Function/Operation

To ensure adequate cooling and lubrication flow through the RX33 pumpset internals, overall pumping system differential pressure must be maintained above a preset minimum level. The DPS signals the Pump Controller if the minimum  $\triangle P$ :

- a) falls below the preset minimum level during operation,
- b) is not developed within the preset maximum time after startup
- Ex Certifications to ATEX, ANZEx, UL for Class 1 Zone 1 Hazardous locations





### EBSRAY PPV<sup>TM</sup> Valve (Positive Pressure Ventilation Valve)

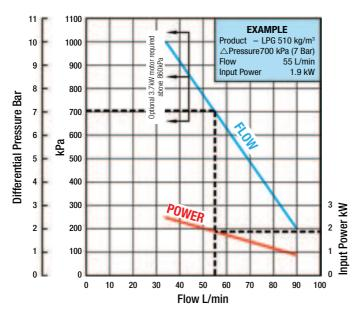
Maintains the maximum possible liquid level inside the Pump Chamber / Manifold (if fitted) — thus enabling maximum access to and utilization of the LPG tank's storage capacity.



# **Specifications**



### Performance - RX33 - 50Hz Supply



### **Pumpset**

Pump element .... Single Stage Regenerative

Turbine principle

Porting ...... Inlet 40mm NB

Discharge 1½" (F) NPT

(Coaxial or parallel with conduit)

Conduit entry 34" (F) NPT

Bearings...... Sleeve type/Kingsbury type,

LPG/Product lubricated

Materials ..... Body, Cover, Discharge Head:

Ductile Iron (ASTM A395)

Impeller: Gunmetal

Casing: Steel

Bearings: Carbon Composite

Elastomers: Viton

Motor ...... Certified Explosion-Proof design

2.2kW, 2-Pole, EEx d for

Class 1 Zone 1, 3 phase, 50Hz,

Vapour Pressure vs. Temperature of

typical Autogas Mix

**VAPOUR** 

Max T

Temperature

380 to 415V, T4

Certification ...... LCIE 03 ATEX 6390

Min P

Pressure

IECEx LCI 05.0003

LIQUID

# Typical Installation

# (Pictorial only for pumping system)

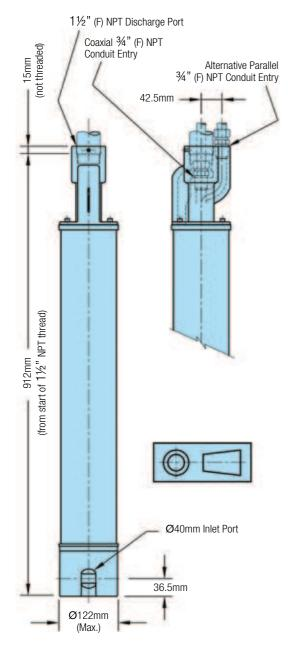
### Shaded area = BCL™ permitted pump run conditions AUTO LPG Vapour Return **EBSRAY EBSRAY** Pump Controller RV18-NRV Liquid Out Bypass Valve Underground LPG Vessel PPV<sup>™</sup> Valve Pump Chamber / Manifold (Optional) **EBSRAY** RX33 Pumpset Inlet Isolation Valve Plus Excess Flow Valve

### BCL™ System Operating Principle

Warranty All EBSRAY manufactured pumps and equipment are warranted for a full 12 months against faulty workmanship and/or materials.

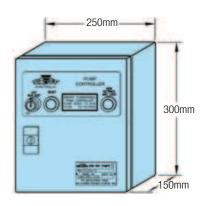
Refer to EBSRAY or appointed Representative for detailed Warranty Conditions

# **Dimensions**



#### EBSRAY RX33 PUMPSET

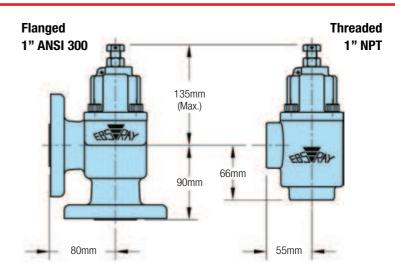
Weight 42kg (unpacked)



### EBSRAY RX33 PUMP CONTROLLER

IP55 Enclosure Weight 5.6kg (unpacked)

Note: Optional Models available for total LPG 'System' control. Refer EBSRAY



#### EBSRAY RV18-NRV BYPASS VALVE

Weights: Flanged 6.2kg f (unpacked)

Note: All specifications and illustrations are typical only and are subject to revision without notice. Certified data available upon request



# EBS-RAY PUMPS PTY. LIMITED ABN 52 000 061 003

Head Office and Works 628 Pittwater Road Brookvale NSW 2100 Australia.

Phone: (+61 2) 9905 0234 Fax: (+61 2) 9938 3825 www.ebsraypumps.com.au

Branch Office Victoria Phone: (03) 9706 7263 Fax: (03) 9706 7312 Branch Office Queensland

Phone: (07) 3260 7411 Fax: (07) 3260 7422



